



Introduction to Programming Using HTML and CSS

Pass Microsoft 98-383 Exam with 100% Guarantee

Free Download Real Questions & Answers **PDF** and **VCE** file from:

https://www.geekcert.com/98-383.html

100% Passing Guarantee 100% Money Back Assurance

Following Questions and Answers are all new published by Microsoft Official Exam Center

Instant Download After Purchase

100% Money Back Guarantee

- 😳 365 Days Free Update
- 800,000+ Satisfied Customers





HOTSPOT

You are creating an HTML document that contains an essay with two sections.

You need to make it easy for the user to navigate from the top of the document to section 1.

How should you complete the markup? To answer, select the appropriate markup segments in the answer area.

NOTE: Each correct selection is worth one point.

Hot Area:

Answer Area

The markup defining the page should be:

Section 2 Section 2 Section 2 Section 2 Section 2

The markup defining the anchor for section 2 should be:

<a 1<="" th=""><th>href= "#Section2" >Section 2</th>	href= "#Section2" >Section 2
<a i<="" td=""><td>d= "Section2" >Section 2</td>	d= "Section2" >Section 2
<a 1<="" td=""><td>nref= "Section2" >Section 2</td>	nref= "Section2" >Section 2
<a t<="" td=""><td>target= "#Section2">Section 2</td>	target= "#Section2">Section 2
<a t<="" td=""><td>target= "#" >Section 2</td>	target= "#" >Section 2

Correct Answer:

Answer Area

The markup defining the page should be:

<a< th=""><th>href= "#Section2" >Section 2</th></a<>	href= "#Section2" >Section 2
<a< td=""><td>id= "Section2" >Section 2</td></a<>	id= "Section2" >Section 2
<a< td=""><td>href= "Section2" >Section 2</td></a<>	href= "Section2" >Section 2
<a< td=""><td>target= "#Section2">Section 2</td></a<>	target= "#Section2">Section 2
	target= "#" >Section 2

The markup defining the anchor for section 2 should be:

<a< th=""><th>href= "#Section2" >Section 2</th></a<>	href= "#Section2" >Section 2
<a< td=""><td>id="Section2">Section 2</td></a<>	id="Section2">Section 2
<a< td=""><td>href= "Section2" >Section 2</td></a<>	href= "Section2" >Section 2
<a< td=""><td>target= "#Section2">Section 2</td></a<>	target= "#Section2">Section 2
<a< td=""><td>target= "#" >Section 2</td></a<>	target= "#" >Section 2

References: https://www.w3schools.com/tags/tag_a.asp

V

V



DRAG DROP

You are creating an HTML page that displays a how-to guide for a card game. You want to use the browser\\'s default style sheet. You need to display the following content:



How should you complete the markup? To answer, drag the appropriate HTML elements to the correct locations. Each element may be used once, more than once, or not at all. You may need to drag the split bar between panes or scroll to

view content.

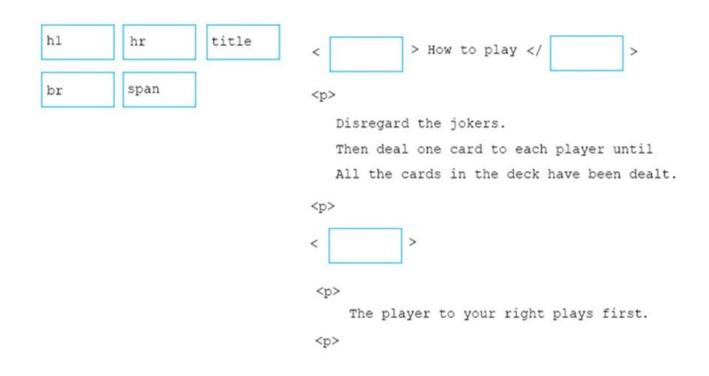
NOTE: Each correct selection is worth one point.

Select and Place:



HTML Elements

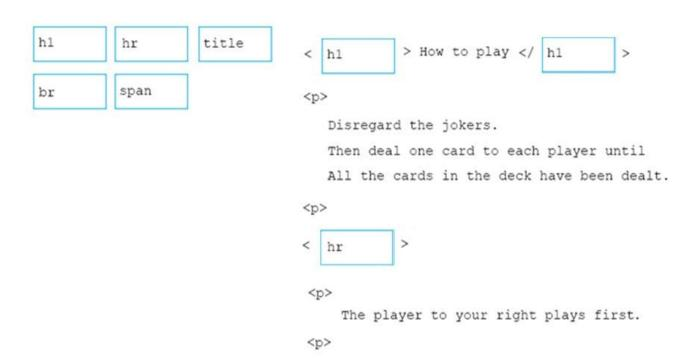
Answer Area



Correct Answer:

HTML Elements

Answer Area



References: https://www.w3schools.com/tags/tag_hn.asp https://www.w3schools.com/tags/tag_hr.asp



HOTSPOT

You need to display an image of an HTML5 logo in one of your webpages. If the page renders slowly, the text "HTML lcon" should display as the image loads. How should you complete the markup? The answer, select the appropriate markup segments in the answer area.

Hot Area:

Answer Area

	V	<pre>="html15.gif"</pre>		▼ = "HTML5	Icon"		v =	" width:	12
figure	href	nomilioigil	alt			class			
img	src		name			size			
div	target		title			style			

Correct Answer:

Answer Area

V		▼ ="html15.gif"		▼ = "H	TML5	Icon"		V =	"	width:	12
figure	href		alt				class				10000
img	src		name				size				
div	target		title				style				

References: https://www.w3schools.com/tags/att_img_width.asp

QUESTION 4

DRAG DROP

You are creating a website for Northwind Traders appear on the browser tab. There will also be a paragraph that greets users to the site.

You need to crate the structure of the website.

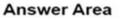
In which order should you arrange the markup segments to develop the solution? To answer, move all markup segments from the list of markup segments to the answer area and arrange them in the correct order.

Select and Place:



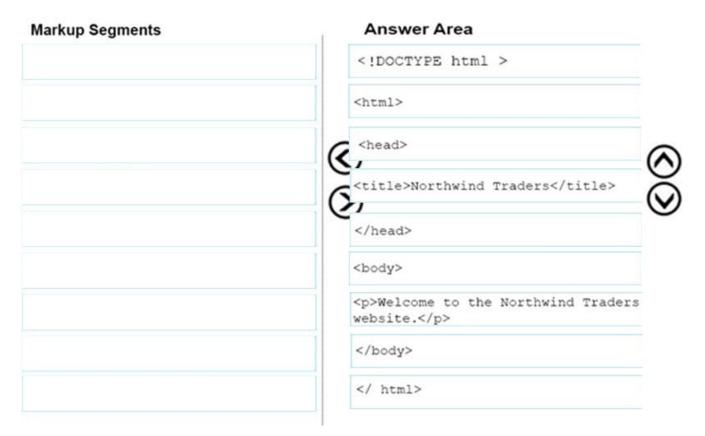
Markup Segments

Welcome to the Northwind Traders website.	(
<title>Northwind Traders</title>	6
html	e
<html></html>	
<head></head>	
html	
<body></body>	





Correct Answer:



References: https://www.w3schools.com/howto/howto_make_a_website.asp



HOTSPOT

You are designing a webpage for your company. You want to display an image named contoso.png on the page. If the user\\'s Internet connection is slow, or if the user is visually impaired, you want the text Contoso Logo to be displayed or

read aloud.

How should you complete the markup? To answer, select the appropriate markup segments in the answer area.

Hot Area:

Answer Area





References: https://www.w3schools.com/tags/default.asp

<u>98-383 PDF Dumps</u>

98-383 Exam Questions

98-383 Braindumps